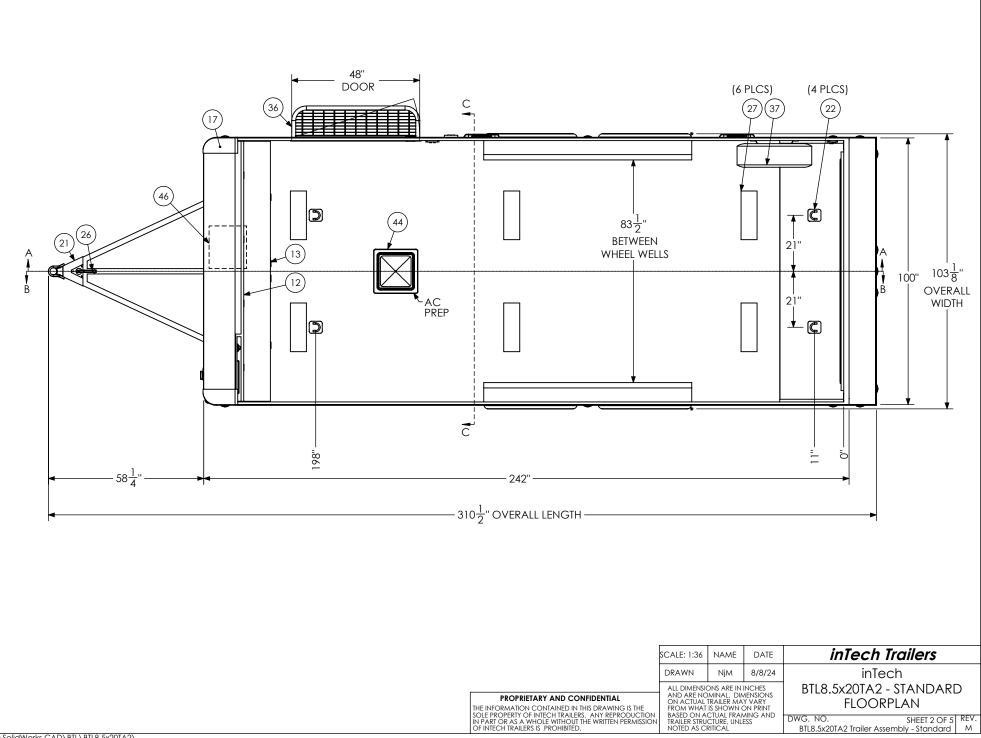
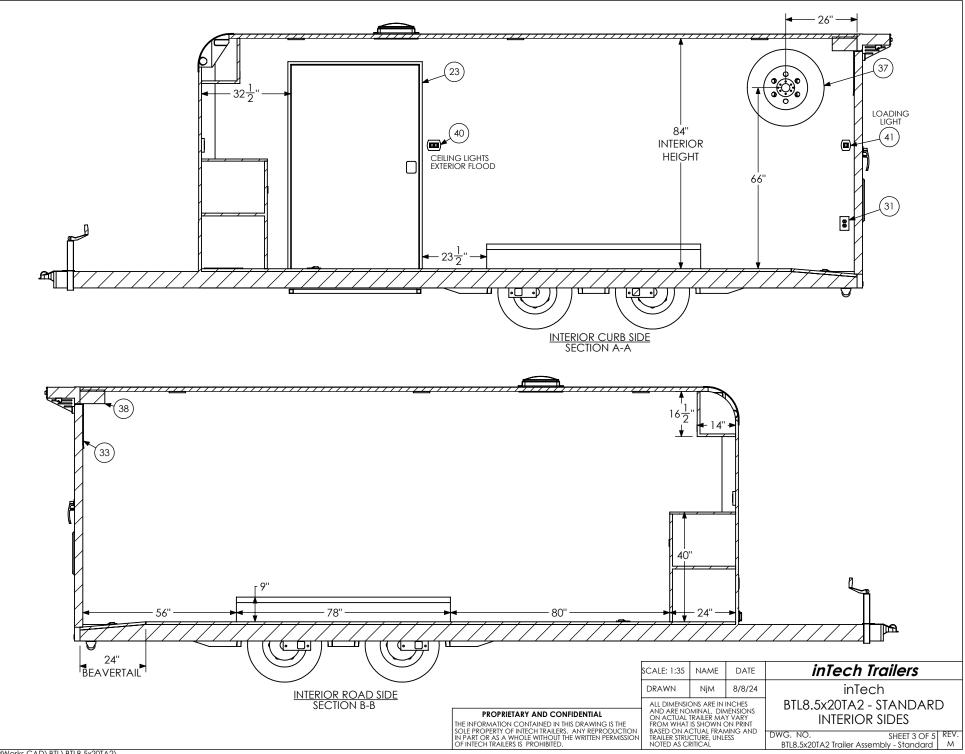
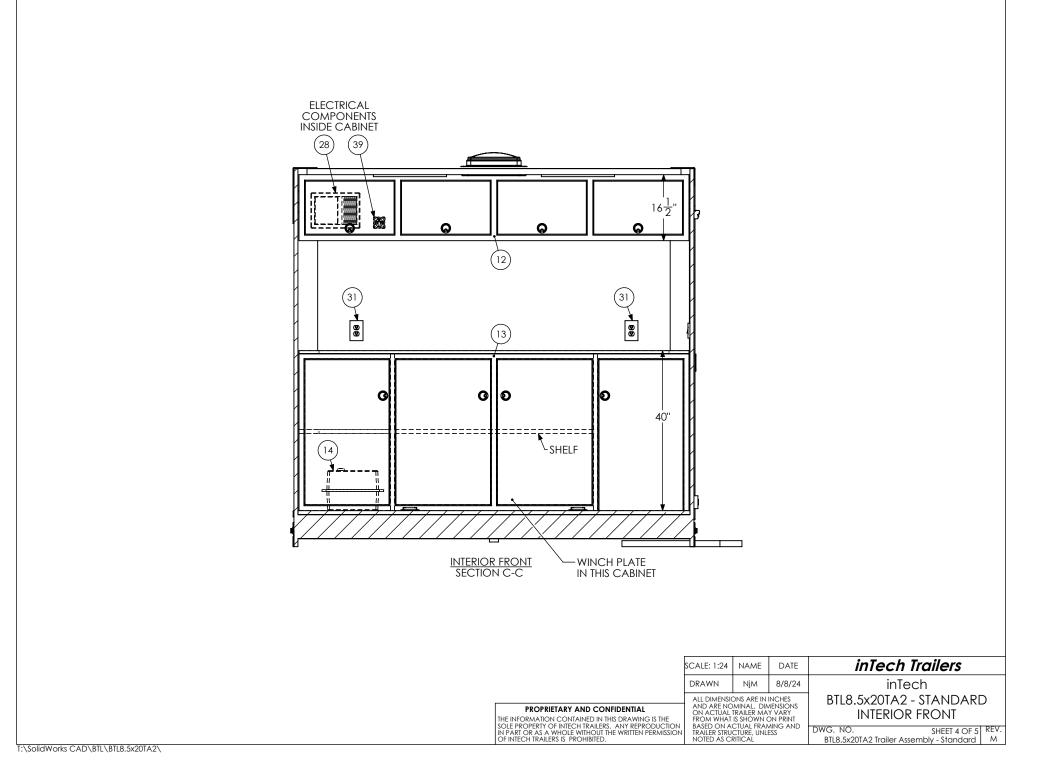
DESCRIPTION Axle, Dexter BTL Cabinet, Overhead BTL Cabinet, Straight Base Battery Box Battery Vent Bumpers Cast Corners Cast Corners Caster Wheel Coupler D-Ring Door, Entrance Jack - Top Wind	NOTES 3500#, 0, 94HF, 78AB 1" 2 5/16" Ball, 14,000# 5,000 48" x 76" RHS 18" 12x I ED	QTY. 2 1 1 1 1 1 2 1 1 4 1 1 6
Light	18" 12v LED	6
Load Center	30 Amp L/C - 60 Amp Conv	3
Loading Light - LED Motorbase Plug Outlet	30 Amp L/C - 60 Amp Conv 13.7" 12V Loading Light 30 Amp 120V 20 Amp	3 1 4
Loading Light - LED Motorbase Plug Outlet Paddle Latch Ramp Extension	13.7" 12V Loading Light 30 Amp 120V 20 Amp 16" Transition Flap	1
Loading Light - LED Motorbase Plug Outlet Paddle Latch Ramp Extension Slide Out Step Spare Tire Assembly	13.7" 12V Loading Light 30 Amp 120V 20 Amp	1 4 2
Loading Light - LED Motorbase Plug Outlet Paddle Latch Ramp Extension Slide Out Step Spare Tire Assembly Spring Assist	13.7" 12V Loading Light 30 Amp 120V 20 Amp 16" Transition Flap 48" Wide	1 4 2
Loading Light - LED Motorbase Plug Outlet Paddle Latch Ramp Extension Slide Out Step Spare Tire Assembly Spring Assist Switch Switch	13.7" 12V Loading Light 30 Amp 120V 20 Amp 16" Transition Flap 48" Wide 12v Cutoff 2 - 12V Switches	1 4 2
Loading Light - LED Motorbase Plug Outlet Paddle Latch Ramp Extension Slide Out Step Spare Tire Assembly Spring Assist Switch Switch Switch	13.7" 12V Loading Light 30 Amp 120V 20 Amp 16" Transition Flap 48" Wide 12v Cutoff 2 - 12V Switches 1 - 12V Switch	1 4 2 1 1 1 1 1 1 1 1 1
Loading Light - LED Motorbase Plug Outlet Paddle Latch Ramp Extension Slide Out Step Spare Tire Assembly Spring Assist Switch Switch Switch Tire	13.7" 12V Loading Light 30 Amp 120V 20 Amp 16" Transition Flap 48" Wide 12v Cutoff 2 - 12V Switches	1 4 2
Loading Light - LED Motorbase Plug Outlet Paddle Latch Ramp Extension Slide Out Step Spare Tire Assembly Spring Assist Switch Switch Switch	13.7" 12V Loading Light 30 Amp 120V 20 Amp 16" Transition Flap 48" Wide 12v Cutoff 2 - 12V Switches 1 - 12V Switch	1 4 2 1 1 1 1 1 1 1 1 1

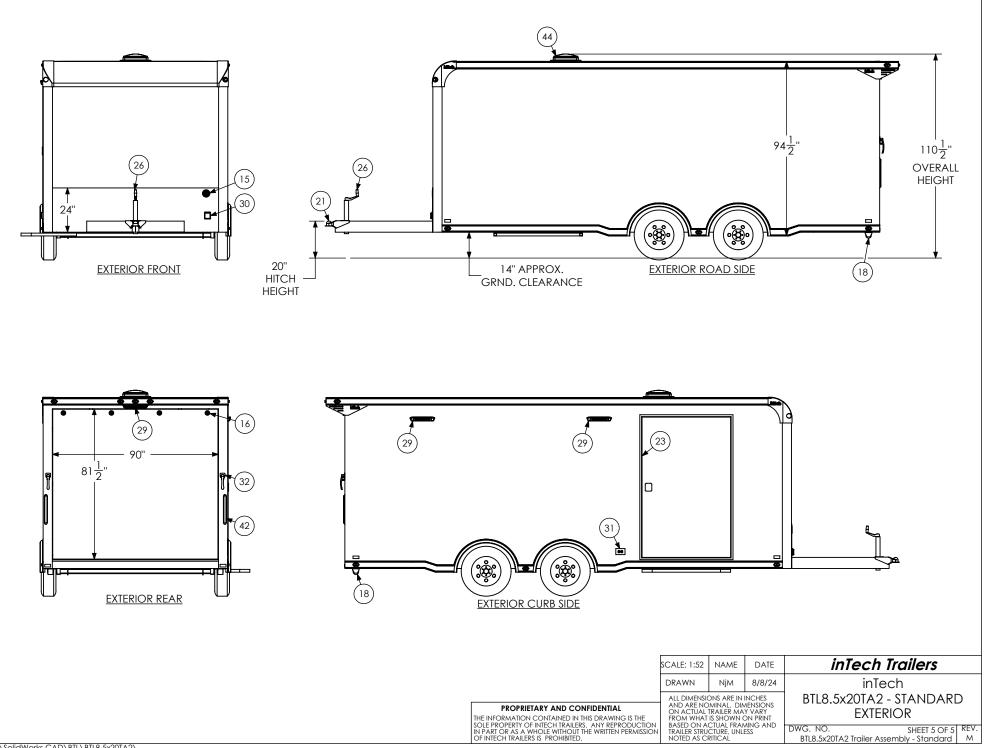
T:\SolidWorks CAD\BTL\BTL8.5x20TA2\

ITEM NO.

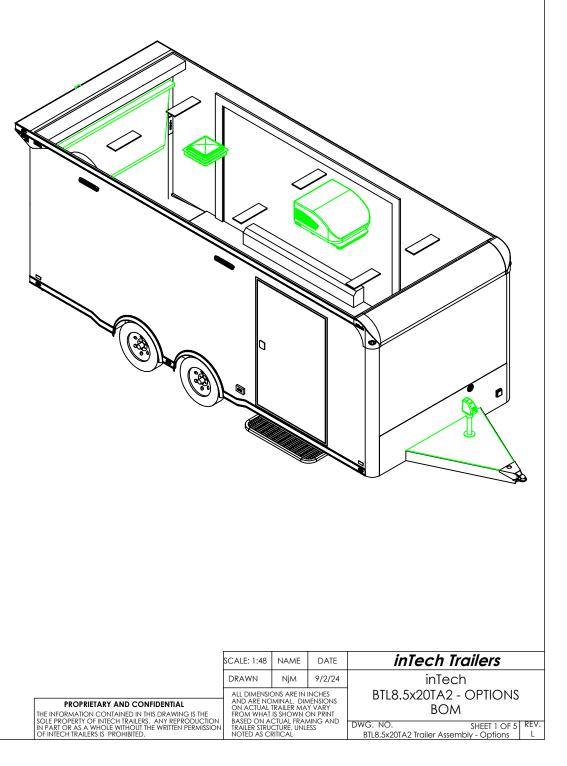








ITEM NO.	DESCRIPTION	NOTES	Options/QTY
1	Air Conditioner	13,500 BTU	1
2	Airline Track		2
3	Axle, Dexter	3500#, 0, 94HF, 78AB	2
14	BTL Cabinet, L-Base		1
15	BTL Cabinet, Overhead		1
16	Battery Box		
17	Battery Vent	01	
18	Bumpers	3"	1
19	Camera Transmitter		1
20	Camera, Backup		1
21	Cast Corners		1
22	Caster Wheel		2
25	Coupler	2 5/16" Ball, 14,000#	1
26	D-Ring	5,000	4
27	Door, Entrance	48" x 76" RHS	1
28	Door, Generator	36" x 36"	1
29	Drawer Insert	7 Drawer (inTech) 24"	1
32	Gen Slides - Lite Trailers		1
33	Door Caddy Intech		1
34	Jack in the Pouch Assembly		1
35	Jack, Power	3500#	1
37	Load Center	30 Amp L/C - 45 Amp Conv	1
38	Loading Light - LED	13.7" 12V Loading Light	3
39	Motorbase Plug	30 Amp	1
40	Outlet	120V 20 Amp	4
41	Paddle Latch		2
42	Ramp Extension	48" x 84"	1
45	Slide Out Step	48" Wide	1
46	Spare Tire Assembly		1
47	Spring Assist		1
48	Strap Hanger - Lite	18"	1
49	Switch	12v Cutoff	1
50	Switch	2 - 12V Switches	1
51	Switch	1 - 12V Switch	1
53	Tire	ST205/75R15	4
54	Tongue Cover - Lite		1
55 59	Vent, Roof Winch Plate		1
37	winch Fluie		



T:\SolidWorks CAD\BTL\BTL8.5x20TA2\

