

PROPRIETARY AND CONFIDENTIAL

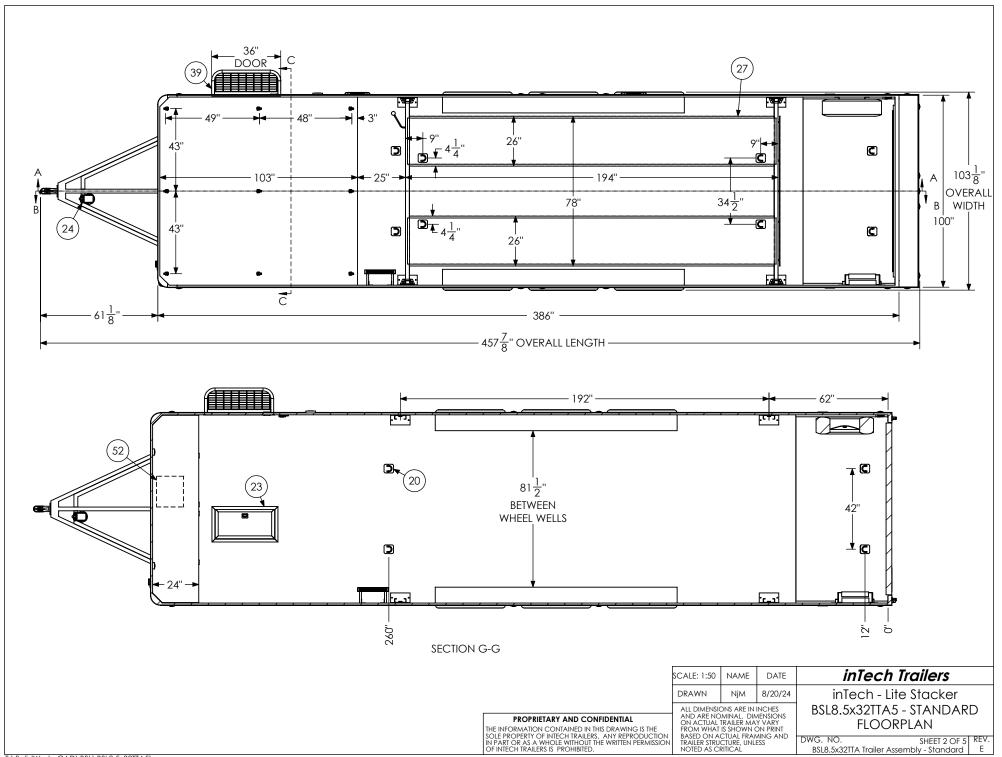
THE INFORMATION CONTAINED IN THIS DRAWING IS THE SOLE PROPERTY OF INTECH TRAILERS, ANY REPRODUCTION IN PART OR AS A WHOLE WITHOUT THE WRITTEN PERMISSION OF INTECH TRAILERS IS PROHIBITED.

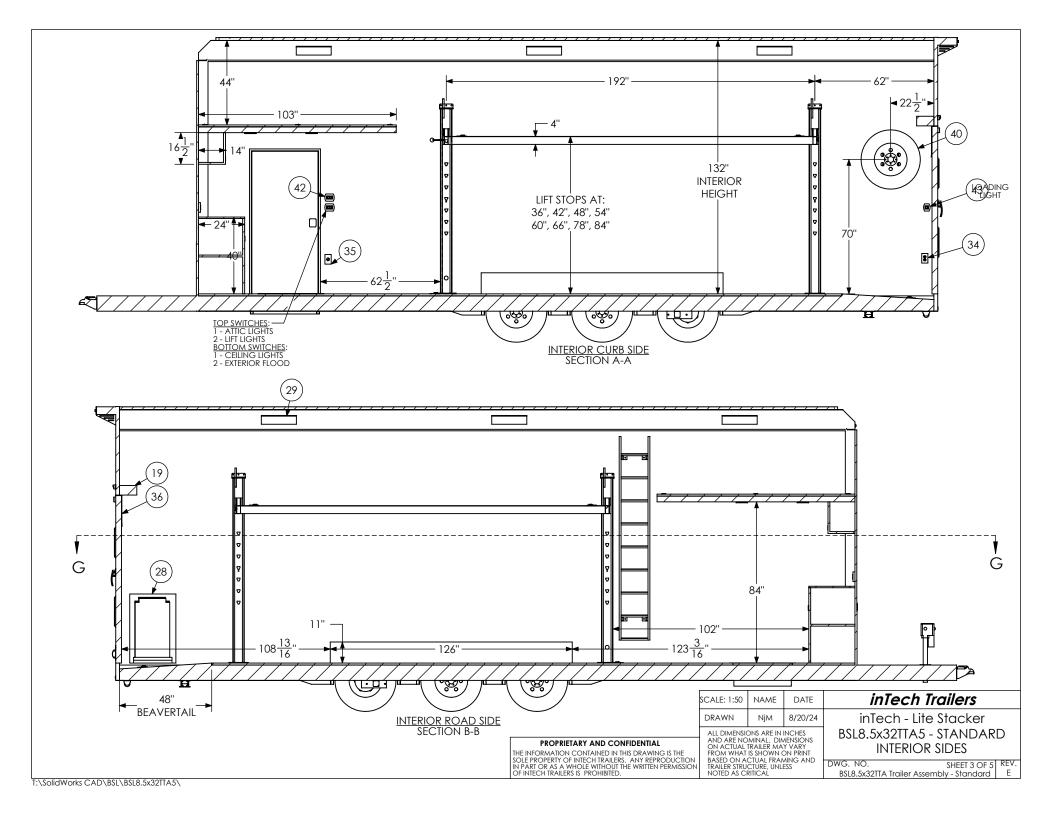
SCALE: 1:60	NAME	DATE	inTech Trailers
DRAWN	NjM	8/20/24	inTech - Lite Stacker
ALL DIMENSION	ONS ARE IN	INCHES	RSI 8 5×32TT 45 - STAND 4

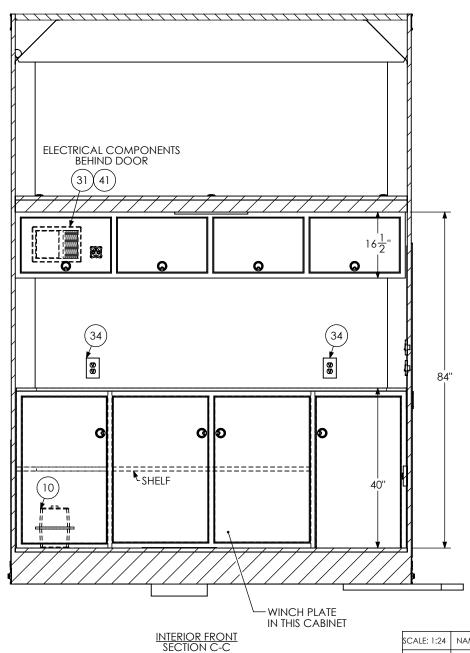
ALL DIMENSIONS ARE IN INCHES AND ARE NOMINAL. DIMENSIONS ON ACTUAL TRAILER MAY VARY FROM WHAT IS SHOWN ON PRINT BASED ON ACTUAL FRAMING AND TRAILER STRUCTURE, UNLESS NOTED AS CRITICAL BLANCH OF THE STRUCTURE OF TH

inTech - Lite Stacker BSL8.5x32TTA5 - STANDARD BOM

DWG. NO. SHEET 1 OF 5 REV. BSL8.5x32TTA Trailer Assembly - Standard E







IION C-C

PROPRIETARY AND CONFIDENTIAL

THE INFORMATION CONTAINED IN THIS DRAWING IS THE SOLE PROPERTY OF INTECH TRAILERS. ANY REPRODUCTION IN PART OR AS A WHOLE WITHOUT THE WRITTEN PERMISSION OF INTECH TRAILERS IF PROHIBITED.

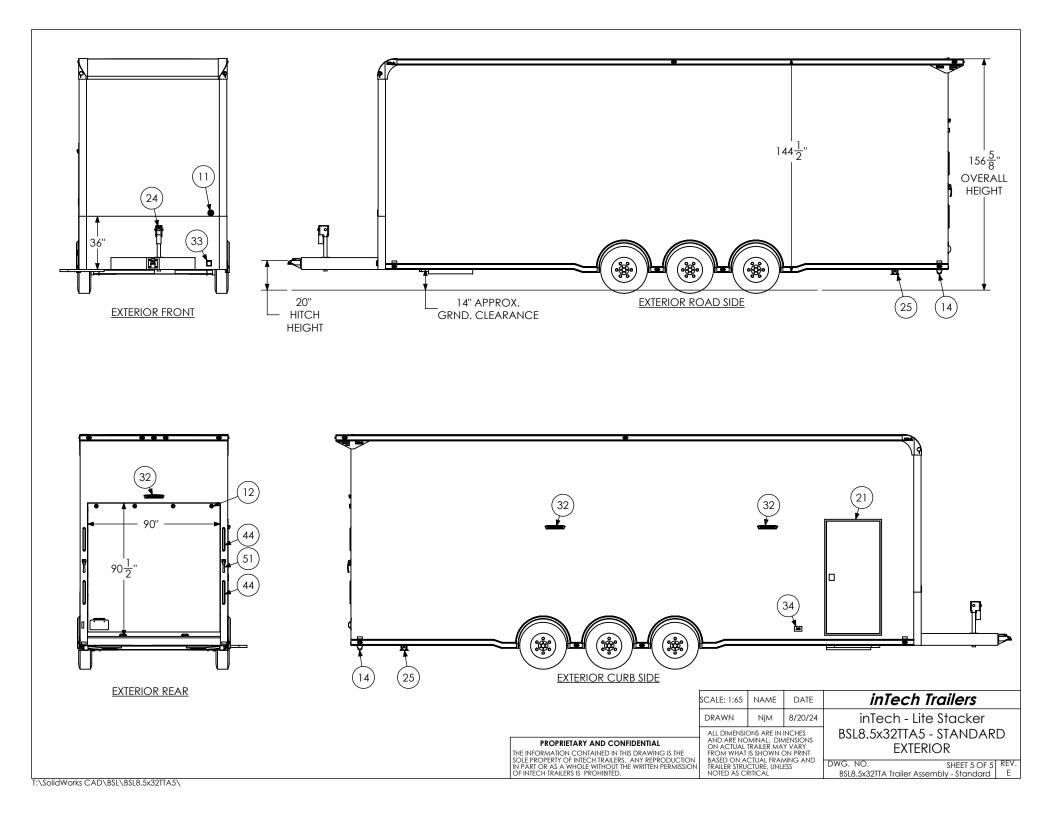
SCALE: 1:24	NAME	DATE	
DRAWN	NjM	8/20/24	

ALL DIMENSIONS ARE IN INCHES AND ARE NOMINAL. DIMENSIONS ON ACTUAL TRAILER MAY VARY FROM WHAT IS SHOWN ON PRINT BASED ON ACTUAL FRAMING AND TRAILER STRUCTURE. UNLESS NOTED AS CRITICAL

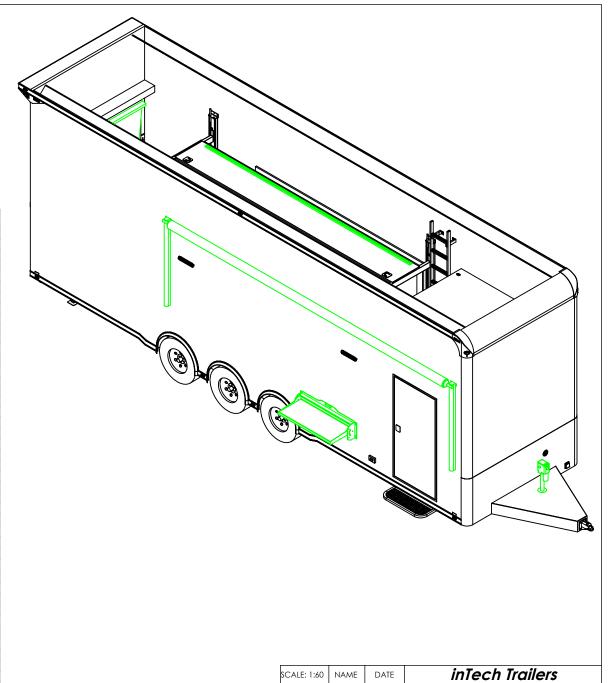
inTech Trailers

inTech - Lite Stacker BSL8.5x32TTA5 - STANDARD INTERIOR FRONT

DWG. NO. SHEET 4 OF 5 REV. BSL8.5x32TTA Trailer Assembly - Standard E



ITEM NO.	FILE NAME	DESCRIPTION	QTY
1	Airline Track		1 2
3	Attic - BSL		1
	Attic - BSL Awning	21' Power	1
<u>4</u> 5	Axle. Dexter	7000#, 22.5 UP, 93HF, 78AB T	3
5	Battery Box		1
6	Battery Box Battery Vent		1
17	BSL Cabinet, L-Base BSL Cabinet, Overhead		1
18 19	BSL Cabinet, Overhead		1
19	bumpers	3"	1
20 21 24	Cast Corners		1
21	Caster Wheel Coupler - Flat Nose		2
24	Coupler - Flat Nose	25K - Bulldog	1
26	Cover, Spring Assist	-	1
27	D-Ring	5,000	8
28	Door, Entrance	36" x 76" RHS	1
29	Door, Generator	36" x 36"	T i
28 29 30 33 34	Drawer Insert	7 Drawer (inTech) 24"	Ιİ
33	Gen Slides - Lite Trailers In-Floor Compartment - Lite	· ,	1
	In-Floor Compartment - Lite	Hydraulics Box (14"x30")	1
35	Door Caddy Intech		1
36	inTech Flip Bench		2
37	Jack in the Pouch Assembly		11
38	Jack, Power	4500#	1
39	Jack, Stabilizer	100011	2
40	Ladder - BSI	16" x 106"	1
41	LICENSE PLATE BRACKET Lift Assembly SS -BSL	10 X 100	Τi
42	Lift Assembly SS -BSL	16'	Τİ
43	Lift Ramp Storage Assembly	-	11
44	Light	18" 12v LED	9
45	Light, License Plate	10 121 225	Ηí
46	Load Center	30 Amp L/C - 60 Amp Conv	ΗĖ
47	Loading Light - LED	13.7" 12V Loading Light	3
48			
	Motorbase Plug	30 Amp	1
49	Outlet	120V 20 Amp	4
50	Outlet	Lift Control Plug	1
51 52	Paddle Latch	4011 0 411	2
52	Ramp Extension	48" x 84"	
55	Rope Ring		9
56	Slide Out Step	36" Wide	1
57	Spare Tire Assembly		1
58	Strap Hanger - Lité	18"	1
59	Switch	12v Cutoff	1
60	Switch Switch	2 - 12V Switches	2
61	Switch	1 - 12V Switch Awning Command	1
62	Switch	Awning Command	1
63	Tail Light	Ślimline	4
64 65	Tire	ST235/85R16	6
	Tongue Cover - Lite		
69	Winch Plate Works CAD\BSL\BSL8.5x32TTA5\		TI



PROPRIETARY AND CONFIDENTIAL

THE INFORMATION CONTAINED IN THIS DRAWING IS THE SOLE PROPERTY OF INTECH TRAILERS. ANY REPRODUCTION IN PART OR AS A WHOLE WITHOUT THE WRITTEN PERMISSION OF INTECH TRAILERS IS PROHIBITED.

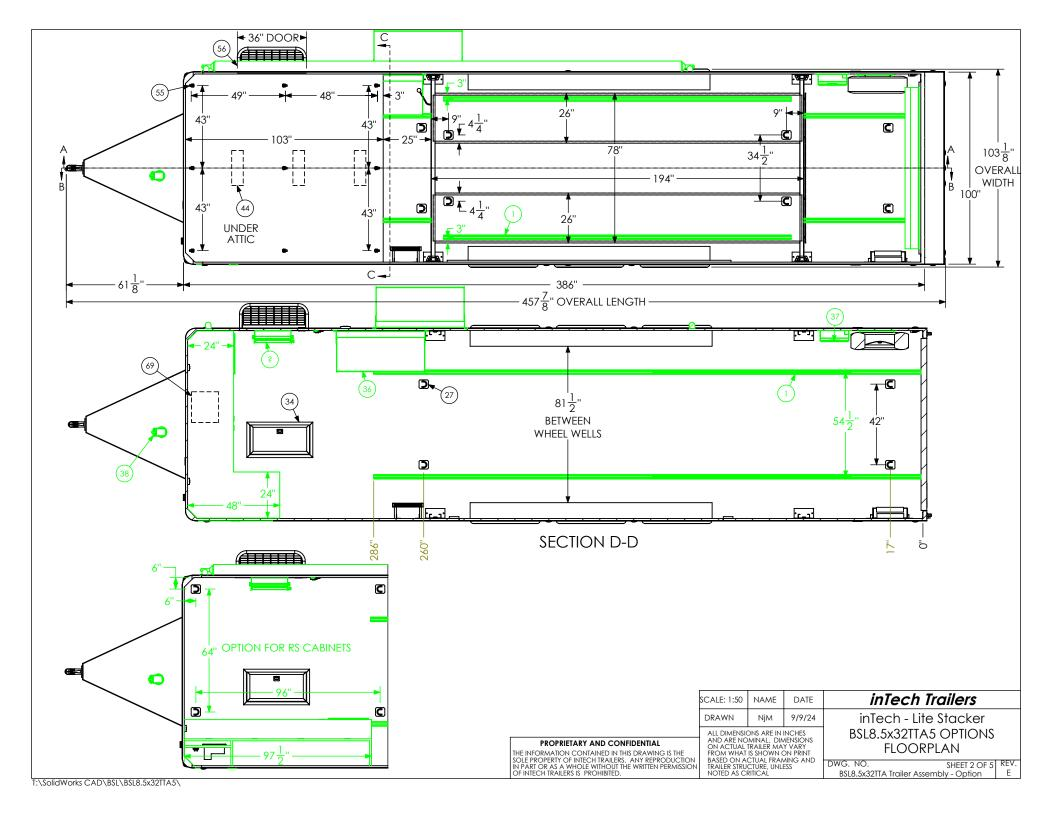
DRAWN Njm 9/9/24

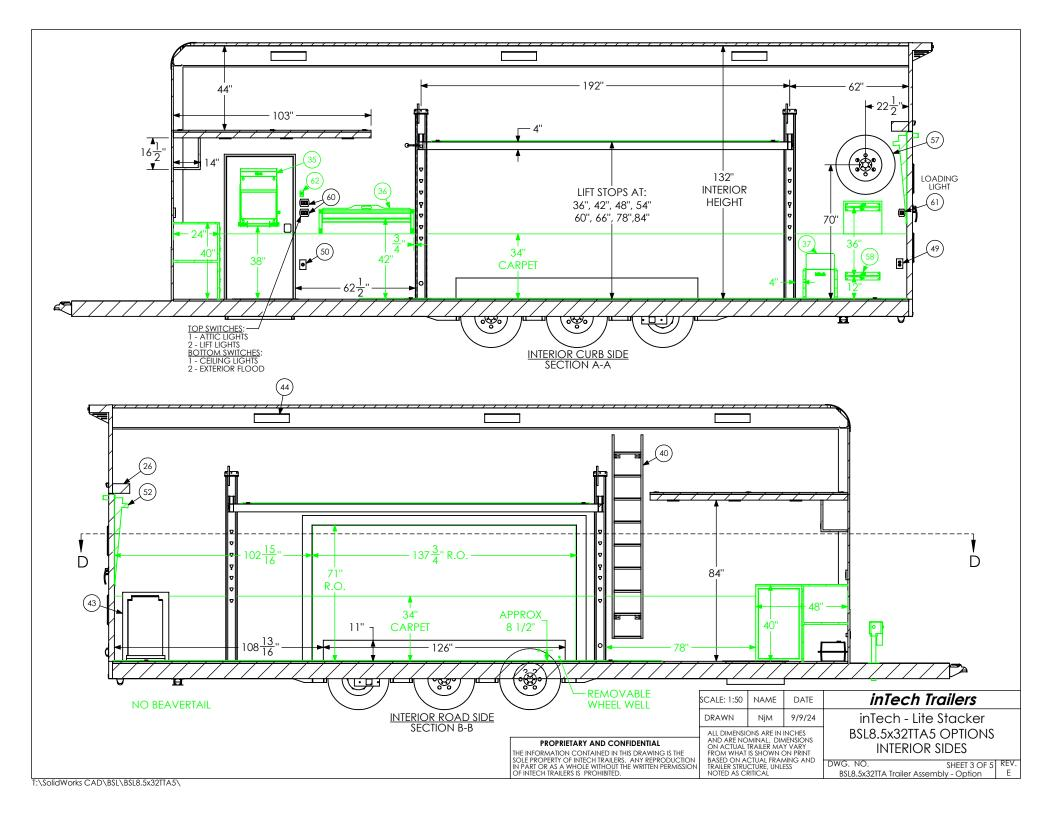
ALL DIMENSIONS ARE IN INCHES
AND ARE NOMINAL, DIMENSIONS
ON ACTUAL TRAILER MAY VARY
FROM WHAIT IS SHOWN ON PRINT
BASED ON ACTUAL FRAMING AND
TRAILER STRUCTURE, UNLESS
MOTED AS CRITICAL

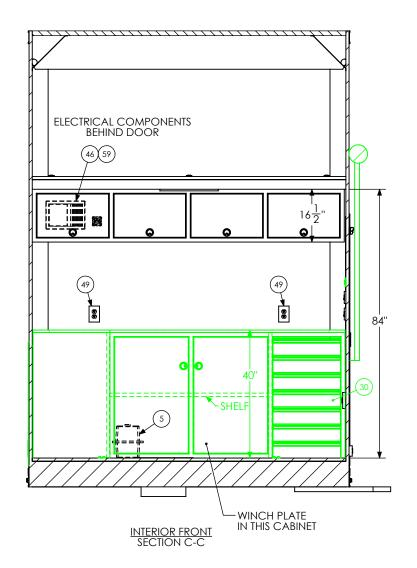
BSLR

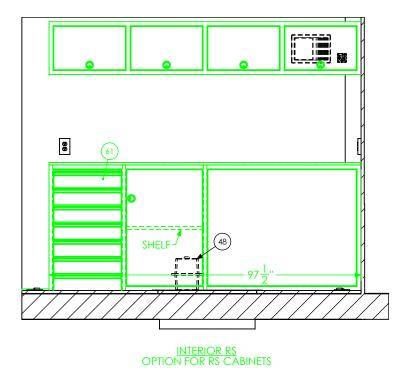
inTech - Lite Stacker BSL8.5x32TTA5 OPTIONS BOM

DWG. NO. SHEET 1 OF 5 REV. BSL8.5x32TTA Trailer Assembly - Option E









PROPRIETARY AND CONFIDENTIAL

THE INFORMATION CONTAINED IN THIS DRAWING IS THE SOLE PROPERTY OF INTECH TRAILERS, ANY REPRODUCTION IN PART OR AS A WHOLE WITHOUT THE WRITTEN PERMISSION OF INTECH TRAILERS IS PROHIBITED.

SCALE: 1:30	NAME	DATE	inTech Trailers	
DRAWN	NjM	9/9/24	inTech - Lite Stacker	
ALL DIMENSIONS ARE IN INCHES AND ARE NOMINAL. DIMENSIONS ON ACTUAL TRAILER MAY VARY FROM WHAT IS SHOWN ON PRINT			BSL8.5x32TTA5 OPTIONS INTERIOR FRONT	
BASED ON ACTUAL FRAMING AND TRAILER STRUCTURE, UNLESS NOTED AS CRITICAL			DWG. NO. SHEET 4 OF 5 BSL8.5x32TTA Trailer Assembly - Option	RE E

WG. NO. SHEET 4 OF 5 BSL8.5x32TTA Trailer Assembly - Option E DWG. NO.

